


Figure 4. Confidence intervals (95%) for the amount of moisture lost to evapotranspiration after irrigation is withheld before the top third (35) of the 104 entries from data set 10CTFA12 reach 75, 50, and 25% green cover. The bottom performing entry is included for reference.





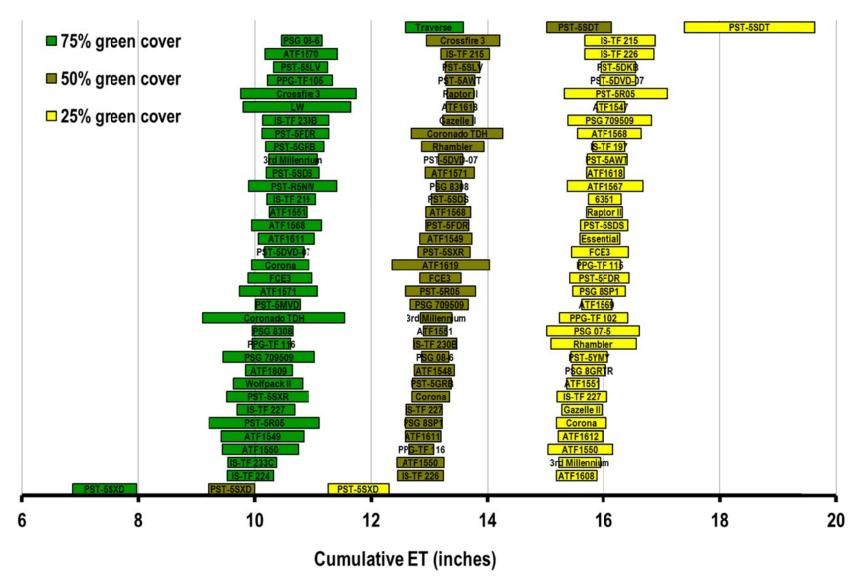


Figure 5. Confidence intervals (95%) for the amount of moisture lost to evapotranspiration after irrigation is withheld before the middle third (34) of the 104 entries from data set 10CTFA12 reach 75, 50, and 25% green cover. The top and bottom performing entries are included for reference.

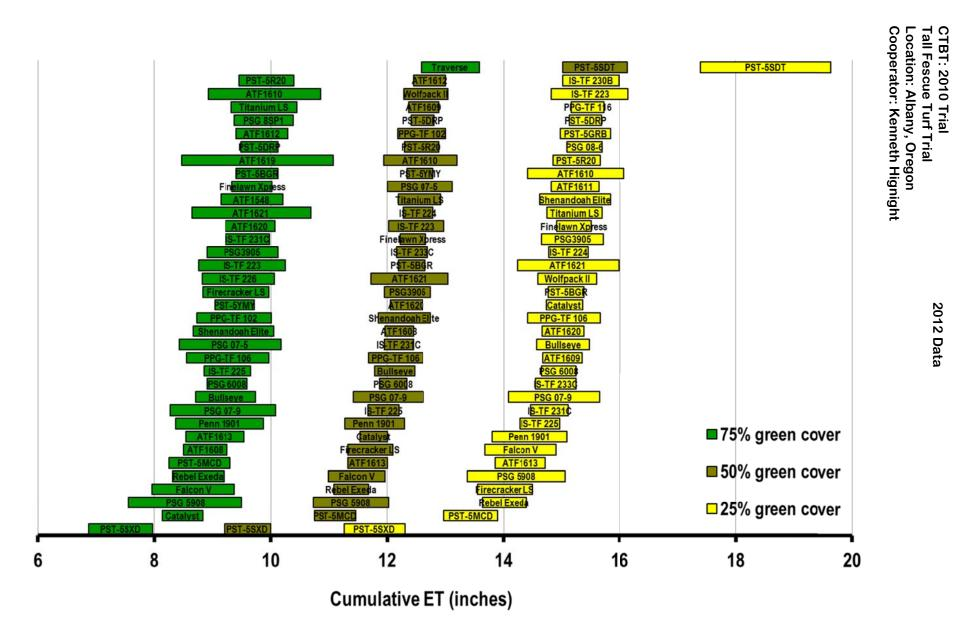


Figure 6. Confidence intervals (95%) for the amount of moisture lost to evapotranspiration after irrigation is withheld before the bottom third (35) of the 104 entries from data set 10CTFA12 reach 75, 50, and 25% green cover. The top performing entry is included for reference.